

# Pyroelectric Infrared Sensor (Model: RD-624)

# **User's Manual**

Version: 1.2

Valid from: 2016-03-01

Zhengzhou Winsen Electronics Technology Co., Ltd

# **Statement**

This manual copyright belongs to Zhengzhou Winsen Electronics Technology Co., LTD. Without the written permission, any part of this manual shall not be copied, translated, stored in database or retrieval system, also can't spread through electronic, copying, record ways.

Thanks for purchasing our product. In order to let customers use it better and reduce the faults caused by misuse, please read the manual carefully and operate it correctly in accordance with the instructions. If users disobey the terms or remove, disassemble, change the components inside of the sensor, we shall not be responsible for the loss.

The specific such as color, appearance, sizes &etc, please in kind prevail.

We are devoting ourselves to products development and technical innovation, so we reserve the right to improve the products without notice. Please confirm it is the valid version before using this manual. At the same time, users' comments on optimized using way are welcome.

Please keep the manual properly, in order to get help if you have questions during the usage in the future.

Zhengzhou Winsen Electronics Technology CO., LTD.



### **RD-624 Pyroelectric Infrared Sensor**

Pyroelectric Infrared Sensor detects the infrared radiation by using the temperature-dependent feature. It suppresses the interference caused by temperature change, adopts the method of dual sensing elements complementary which improves the stability of the sensor. This PIR sensor can be widely used in safety device, burglar alarm, automatic door, auto light control and intelligent toys.



#### **Features:**

- \* High transmittance and good selectivity filter
- \* Adopting dual-sensing elements compensation structure, high resistance to external environment interference
- \* High sensitivity and excellent signal to noise ratio
- \* High Stability and strong anti-jamming ability (e.g. vibration, radio-frequency interference etc.)

#### **Applications**

Human body detection lighting;

Auto control door, toys, switches;

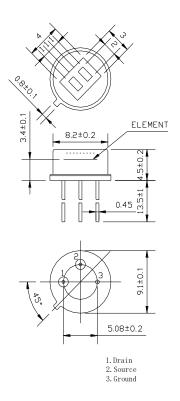
Anti-crime devices: security camera, alarm;

Home Appliance;

#### **Parameters**

Table 1

Model No.	RD-624	
Standard Encapsulation:	TO-5	
Infrared receiving Electrode	2×1mm, 2 sensitive elements	
Window Size:	3×4mm	
Receiving Wavelength:	5∼14μm	
Transmittance	>75%	
Output signal peak[Vp-p]	≥3500mV	
Sensitivity	≥3200V/W	
Detection Rate (D*):	1.4 ×10 <sup>8</sup> cmHz <sup>1/2</sup> /W	
Noise peak[Vp-p]:	<70mV	
Output balance degree:	<10%	
Source Voltage:	0.3~1.1V	
Working Voltage:	3∼15V	
Working temperature:	-30∼70ºC	
Storage temperature:	-40∼80ºC	
Incidence angle map:	138°	

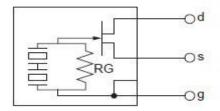


**Component Structure** 

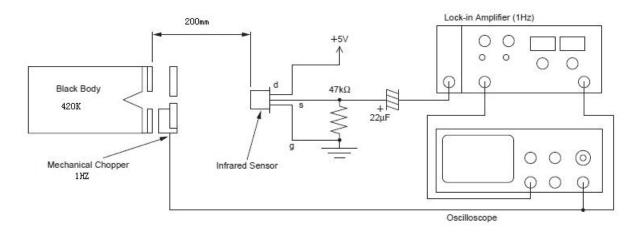
Tel: 86-371-67169097/67169670 Fax: 86-371-60932988



#### **Basic Testing Circuits**



#### **Test Method:**

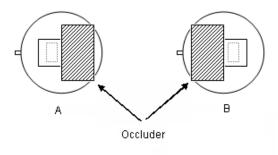


#### **Testing Conditions:**

◆ Environment Temperature: 25°C ◆ Blackbody temperature: 420K

ullet Modulation frequency 1HZ, 0.3 $\sim$ 3.5HZ  $\Delta$  f

♦ Magnification: 72.5 dB



Dual sensor sensitivity balance degree can be got by detecting each cell's sensitivity (single signal output peak) and calculate in following formula:

Balance degree = |VA-VB|/(VA+VB) ×100%

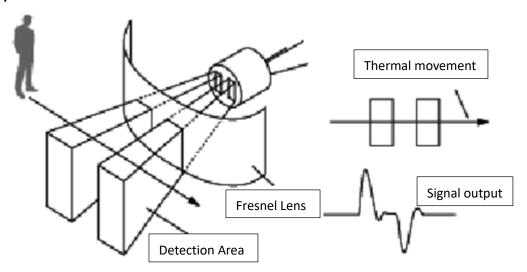
VA = Surface A sensitivity ( mVp-p )

VB = Surface B sensitivity ( mVp-p )

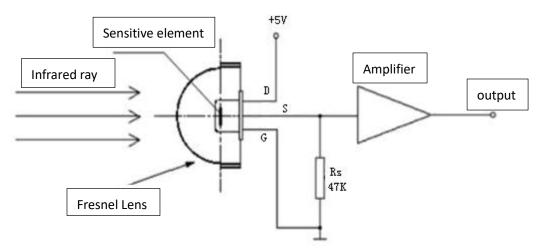
Tel: 86-371-67169097/67169670 Fax: 86-371-60932988 Email: <u>sales@winsensor.com</u>



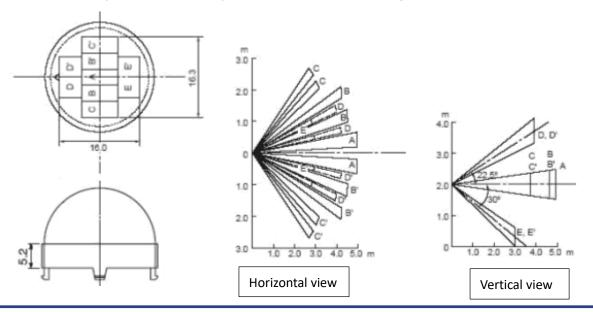
#### **Frequency Characteristic**



#### **Fresnel Lens**

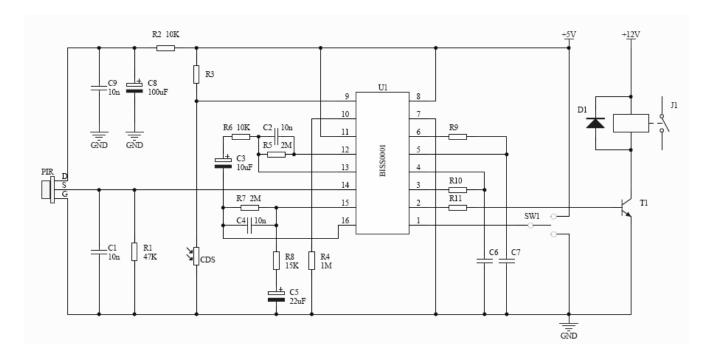


By using different Fresnel lens, the detection range and distance can be determined. According to customer's requirement, it can response to various detection range and distance.

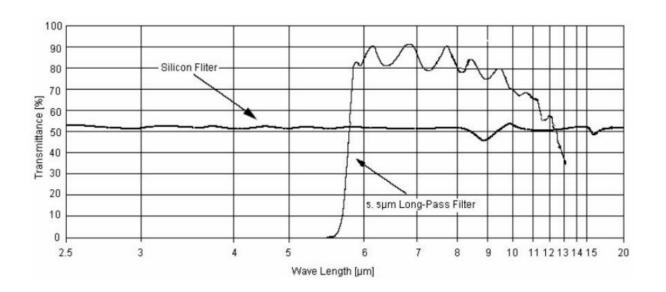


Tel: 86-371-67169097/67169670 Fax: 86-371-60932988 Email: <a href="mailto:sales@winsensor.com">sales@winsensor.com</a>

#### **Typical application circuit:**



## The receiving wavelength of the window material:



Note: This chart is typical 5um infrared filter, and the curve is the average value of infrared pass rate. This window material is a semiconductor wafer, which is processed by special vacuum coating.

#### **Reliability Test**

Test Items	Test Conditions	Criteria
High Temperature	85ºC, for 500 hours	
Low Temperature	-40°C, for 500 hours	
Humidity	60ºC, 95%RH, for 500 hours	After reliability testing, place the
High Temperature Loading	85°C, 5V applied, 47k load, for 48	sensors in room temperature
	hours	condition for 3hours, then test
Heat Shock	-10°C, 30min ← → 50°C,	them again:
	30min*10 cycles	1. Appearance: no remarkable
Anti-static	200p F, 0Ω, 200V	damage
Vibration	Apply vibration of amplitude of	2. Sensitivity: within 20% of
	1.5mm with 10 to 55Hz to each	initial sensitivity value
	of 3 perpendicular directions for	(acceptable tolerance)
	60min	3. Noise: +100mV of initial
Lead Strength	1kg strain force along lead, 5sec	value (max tolerance)
Drop Test	Dropping from 750mm high, 3	
	times	
Soldering Heat	260±5°C, 10±1sec, dipping leads	
	submerge into solder down to	
	3.0mm below stem	
Hermetic Seal	125±5ºC FC-40, 20min	No bubble visible

#### **Cautions:**

- 1. The sensor's parameter is obtained by standard testing condition after 1 minute's settling time.
- 2. Please pay attention on Sensor's window direction, must combine with Fresnel lens to get a perfect detecting angle.
- Sensors detecting distance is affected by ambient temperature, moving objects'
  temperature ,Fresnel lens, Amplifier amplification factor, the comparator threshold voltage
  setting...etc. please take a comprehensive consideration of various parameters when using the
  sensors.
- 4. Please do not touch the window area to avoid damaging to the optical filter.
- 5. Please handle the sensor with care when using it.
- 6. Please add Rc filter circuit to the sensor's power supply side when design the circuits.(please take typical application circuits for R2,C8 and C9 as reference)
- 7. Please try to use hand soldering and make the soldering time as short as possible.
- 8. Please get electrostatic protective measures when using this product.

Note: To keep continual product development, we reserve the right to change design

	7
features without prior notice.	Zhengzhou Winsen Electronics Technology Co., Ltd
	Add: No.299, Jinsuo Road, National Hi-Tech Zone,
	Zhengzhou 450001 China
	<b>Tel:</b> +86-371-67169097/67169670
	Fax: +86-371-60932988
	E-mail: sales@winsensor.com
	Website: www.winsen-sensor.com

Tel: 86-371-67169097/67169670 Fax: 86-371-60932988 <u>Email: sales@winsensor.com</u>